

Daily Derivatives & Market Report

CONTENTS

Page No.	Particulars
2	Market Summary
3	Nifty Futures – Derivatives Snap
4	Bank Nifty Futures – Derivatives Snap
5	Activity in Nifty Options
6	What do Nifty Technical suggest
7	Disclaimer

Index Trend Analysis

Pivot(Daily)	Close	S2	S1	Pivot	R1	R2	Daily	Weekly	Monthly
Nifty	10800	10644	10722	10768	10846	10892	Buy	Neutral	Sell
Sensex	36675	36104	36389	36556	36842	37008	Buy	Neutral	Sell
Nifty Futures	10756	10606	10681	10733	10808	10860	Buy	Neutral	Sell
Bank Nifty	22628	21813	22221	22448	22855	23082	Buy	Neutral	Sell
CNX IT	15785	15311	15548	15677	15915	16044	Buy	Neutral	Neutral
CNX Midcap	15364	15130	15247	15316	15433	15502	Buy	Neutral	Sell
CNX Small Cap	4840	4760	4800	4822	4862	4885	Buy	Neutral	Sell

Tuesday, July 07, 2020



Market Summary

Domestic Indices	Close	Points	% Chg
SENSEX	36674.52	187.24	0.51
NIFTY	10799.65	36.00	0.33
MIDCAP	13535.97	78.33	0.58
SMLCAP	12839.77	73.18	0.57
BSEFMC	11272.33	-63.45	-0.56
AUTO	16331.83	51.60	0.32
POWER	1611.94	-18.65	-1.14
REALTY	1633.31	-8.44	-0.51
BSE IT	15991.53	328.44	2.10
BANKEX	25631.44	478.95	1.90
OILGAS	12849.77	-318.2	-2.42
METAL	7310.22	-128.8	-1.73

		Pre.	%
Currency Futures	Close	Pts	Chg
29-Jul-20 USD-INR	75.05	0.27	0.36
29-Jul-20 EUR-INR	84.70	0.12	0.14
29-Jul-20 GBP-INR	93.94	0.39	0.42
29-Jul-20 JPY- INR	69.69	0.13	0.19

Advance/ Decline	Adv	Dec	Un Ch.
NSE	914	994	57
BSE	1323	1401	157

FII/DII Capital Mkt*	Buy	Sell	Net
FII	6580	5750	830
DII	3512	4297	(784)

^{*}NOTE: - FII AND DII data figure is provisional

Market Commentary

Indian equity indices remained extremely volatile throughout the session and somehow managed to end in green terrain on Tuesday, amid hopes of an economic recovery despite a rise in cases of coronavirus. With this, the equity indices registered their fifth successive session of gains. Both the indices made a slightly positive start, as traders took some solace with the Ministry of Finance asserting that green shoots have started to emerge in the domestic economy. In its monthly macroeconomic report, the ministry highlighted that total digital retail financial transactions via NPCI platforms rose sharply from Rs 6.71 lakh crore in April to Rs 9.65 lakh crore in May, a sign of revival in economic activity.

However, domestic bourses gave up all gains and fell sharply during the late morning deals, as traders got anxious with India Ratings and Research's report that the impact of Covid-19 and the associated policy response may result in an additional Rs 1.67 lakh crore of debt from the top 500 debt-heavy private sector borrowers turning delinquent between FY21 and FY22. But, the bulls were seen ruling Dalal Street once again in the dying hours of trade as the benchmark indices climbed out of the negative territory to inch up, as some optimism remained among traders with a Ficci-Dhruva Advisors industry survey report stated that the opening up of India's economy post lockdown and implementation of the economic package unveiled by the government have started showing results on the ground with initial signs of improvement in the performance of businesses now visible.

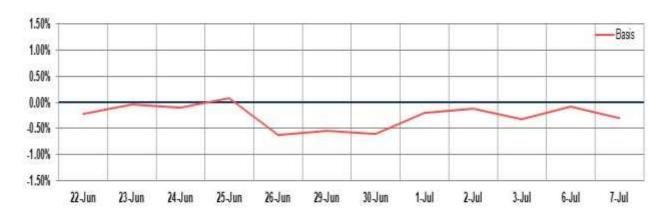
Market TO	Current	Previous	Net%
BSE CASH	3711	3724	(0)
NSE CASH	65441	54228	21
NSE FO	1459493	1030180	42

FII Derivatives	Buy	Sell	Net
Ind. Futures	3984.87	4394.30	(409)
Ind. Options	176210	174436	435
Stk. Futures	21653	21305	(638)
Stk. Options	5483.35	5437.89	45



Nifty Futures

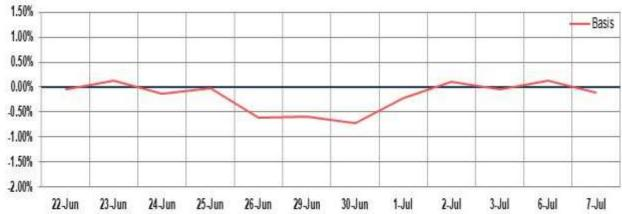






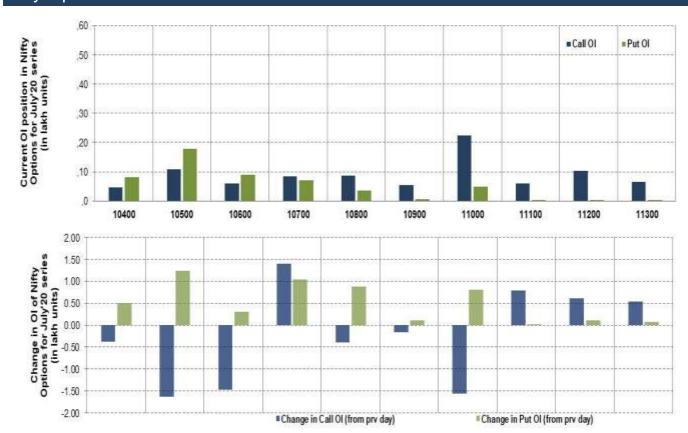
Bank Nifty Futures







Nifty Options



Note – Change in OI of Nifty Options refers to change from previous trading day Source-NSE, SIHL Derivatives Research (Institutional Equities)

- → Among Nifty calls 11,000 SP from the July month expiry was the most active call with a reduction of 0.16 million in open interest.
- → Among Nifty puts 10,500SP from the July month expiry was the most active put with an addition of 0.12 million open interests.
- → The maximum OI outstanding for Calls was at 11,000 SP (2.24mn) and that for Puts was at 10,500 SP (1.78mn)



Nifty Technical & Indices Levels



Nifty Cash prices have settled at 10799.65 up by 0.33 percent from the previous close. On the upper side it has resistance of 10830 and 11000 levels, while lower side it has support of 10680 and 10550 levels. Intraday traders should be cautious and take position accordingly.



Disclaimer:

The InformSation provided by SMS or in newsletter or in any document has been prepared by Shah Investor's Home Ltd (SIHL). The Information provided by SMS or in newsletter does not constitute an offer or solicitation for the purchase or sale of any financial instrument or as an official confirmation of any transaction. The information contained herein is from publicly available data or other sources believed to be reliable, but we do not represent that it is accurate or complete and it should not be relied on as such. SIHL or any of its affiliates/ group companies shall not be in any way responsible for any loss or damage that may arise to any person from any inadvertent error in the information contained in this report or SMS. This Information provided by SMS, reports or in newsletter is provided for assistance only and is not intended to be and must not alone be taken as the basis for an investment decision. The user assumes the entire risk of any use made of this information. Each recipient of this Information provided by SMS, report or in newsletter should make such investigation as it deems necessary to arrive at an independent evaluation of an investment in the securities of companies referred to in this information provided by SMS, report or in newsletter (including the merits and risks involved), and should consult his own advisors to determine the merits and risks of such investment. The investment discussed or views expressed may not be suitable for all investors. This information is strictly confidential and is being furnished to you solely for your information.

The information should not be reproduced or redistributed or passed on directly or indirectly in any form to any other person or published, copied, in whole or in part, for any purpose. The information provided by report or SMS is not directed or intended for distribution to, or use by, any person or entity who is a citizen or resident of or located in any locality, state, country or other jurisdiction, where such distribution, publication, availability or use would be contrary to law, regulation or which would subject SIHL and affiliates/ group companies to any registration or licensing requirements within such jurisdiction. The distribution of this Information provided by SMS or in newsletter in certain jurisdictions may be restricted by law, and persons in whose possession this Information provided by SMS or in newsletter comes, should inform themselves about and observe, any such restrictions. The information given or Information provided by SMS, report or in newsletter is as of the date of the issue date of report or the date on which SMS provided and there can be no assurance that future results or events will be consistent with this information. This information is subject to change without any prior notice. SIHL reserves the right to make modifications and alterations to this statement as may be required from time to time. However, SIHL is under no obligation to update or keep the information current.

Nevertheless, SIHL is committed to providing independent and transparent recommendation to its client and would be happy to provide any information in response to specific client queries. Neither SIHL nor any of its affiliates, group companies, directors, employees, agents or representatives shall be liable for any damages whether direct, indirect, special or consequential including lost revenue or lost profits that may arise from or in connection with the use of the information. Past performance is not necessarily a guide to future performance. The disclosures of interest statements incorporated in the Information provided by SMS, report or in newsletter are provided solely to enhance the transparency and should not be treated as endorsement of the views expressed in the report. The analyst for this report certifies that all of the views expressed in this report accurately reflect his or her personal views about the subject company or companies and its or their securities, and no part of his or her compensation was, is or will be, directly or indirectly related to specific recommendations or views expressed in this report.

About Us:

Shah Investor's Home Ltd (SIHL) is an ISO 9001:2008 Certified financial Services Company established in 1994 at Ahmadabad, Gujarat. Customer satisfaction is guaranteed through our diversified product portfolio, professional management and customer first attitude. SIHL was the first broking house in Gujarat with membership in National Securities Depository Ltd (NSDL) and was the first broking name providing services in NSE F&O in Ahmedabad. Today, SIHL ranks among the top most players in Gujarat in retail stock broking area with 45 branches, 350 franchisee across India and providing service to more than 1,25,000 clients.